

High-Power 3dB COUPLER 1296, 2320, 3400 MHz (Pictures of the couplers may be different)



P2

P3

λ/4

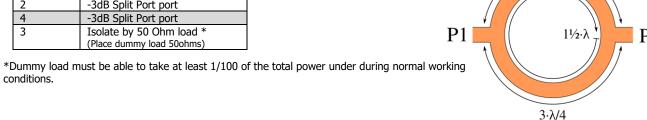
This 3 dB Couplers (0°/180°), also called a "rat-race coupler", is a high-power capable, four-port device optimized to sum two in-phase combined signals with essentially no loss or to equally split an input signal with no resultant phase difference between out and inputs. The fourth port is terminated.

Combine RF Power Amplifier:

This is the right solution to combine power amplifiers up to 1000 Watts. To combine 2 Power amplifiers you will need 2 couplers which can handle 180° phase shift.

Port Configuration

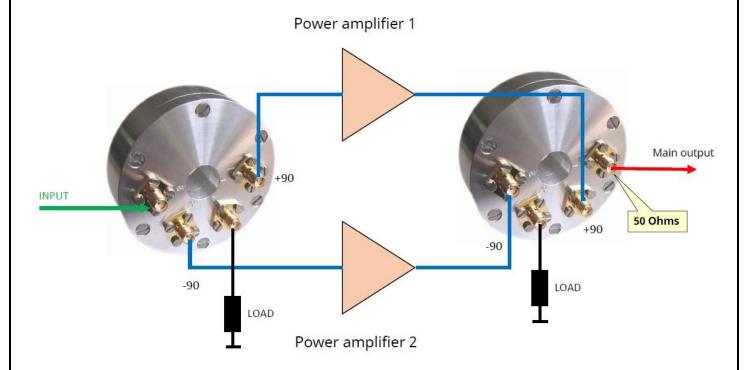
PORT	180 degree phase shift		
1	Input or Output		
2	-3dB Split Port port		
4	-3dB Split Port port		
3	Isolate by 50 Ohm load *		
	(Place dummy load 50ohms)		



Specifications Couplers:


Description / Model	FPQ-RING-23	FPQ-RING-13	FPQ-RING-9
Frequency range	1100-1600MHz	2100-2600MHz	3350-3500MHz
Impedance	50 ohm	50 ohm	50 ohm
Return Loss	26dB	18dB	19dB
Insertion Loss (typical)	0.1dB	0.1dB	0.1dB
Phase balance	+/- 2 degree	+/- 2 degree	+/- 2 degree
Isolation ports	45dB	43dB	42dB
Port symmetry	<0.1dB	<0.1dB	<0.2dB
RF Power	AVG 1000W / CW 800W	AVG 800W / CW 600W	AVG 300W / CW 175W
Connectors	Nickel plated N-Female	Nickel plated N-Female	SMA-Female connector with
	connector with gold plated	connector with gold plated	gold plated contact pins
	contact pins	contact pins	
Material	CNC Machined Aluminum	CNC Machined Aluminum	CNC Machined Aluminum
Dimensions	Round: 138mm	Round: 92mm	Round: 69mm
	Hight: ~40mm	Hight: ~40mm	Hight: ~40mm

RF HAMDESIGN High Power 3dB coupler Setup example combine 2 RF Power Amplifiers





To combine 2 amplifiers you need to use 2 couplers which do have the same phase shift. RF HAMDESIGN 3dB couplers do have 90 degree phase shift.



Port Layout 3dB RF HAMDESIGN coupler

© RF HAMDESIGN BV www.rfhamdesign.com